Visual Presentations Intermediate

8974-23-023 (IT-VP 23) 31071 This paper must be returned with the candidate's work, otherwise the entry will be void and no result will be issued.



Candidate's name	(Block letters please)
------------------	------------------------

Centre no

Date

Time allowed

2 hours (excluding printing time)

You work as a Clerical Assistant to Solomon Quinton, Manager of Konara car dealership.

Carry out the tasks attached, following any instructions given. The specialist teacher will advise you on the location of each file. The files you will need are:

car.bmp tech.doc review.doc internet.ppt

Carry out the tasks in the order given. Take care to proof-read and correct any errors. Save your work for printing later. Please collate the printouts in the correct order.

Remember to look through the whole paper before starting the examination.

For examiner's use only

Production	Accuracy	Meeting objectives

TASK 1

I have to give a presentation to a group of company representatives. Please create my presentation according to the following guidelines. You will need to use the files car.bmp, review.doc and tech.doc.

FORMAT/STYLE

The slides should be in landscape format with a background colour of yellow. Use a sans serif font consistently throughout.

Headings: blue, 40 pt, bold, centred horizontally on the slides

Sub-headings: blue, 32 pt, bold, centred horizontally on the slides

Body text: red, 28 pt, unless stated otherwise

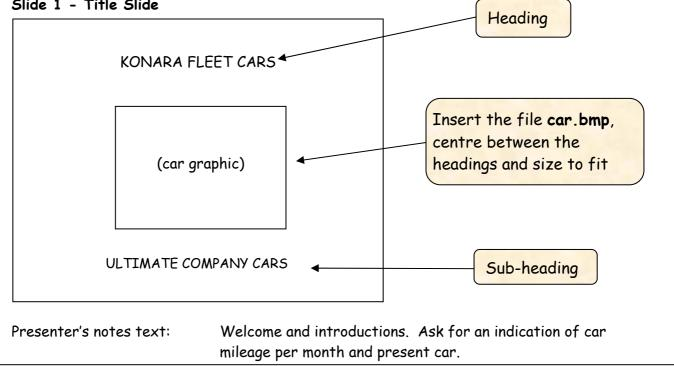
Footer: insert your name, red, 16 pt, centred

Advance time: 40 seconds for slides 1-5

Presenter's notes: black, 16 pt

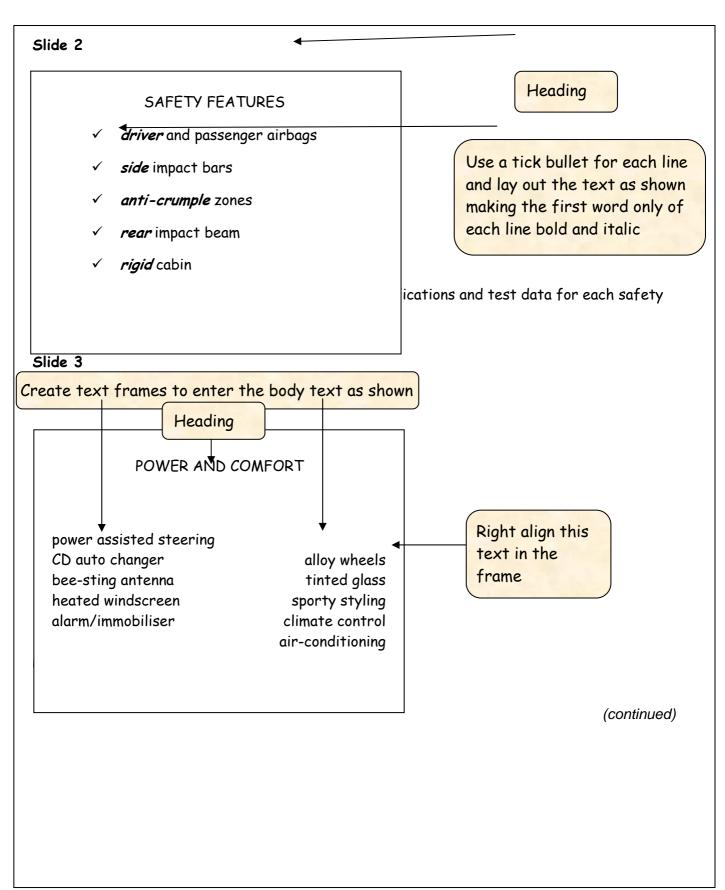
Lay out each slide as shown below.



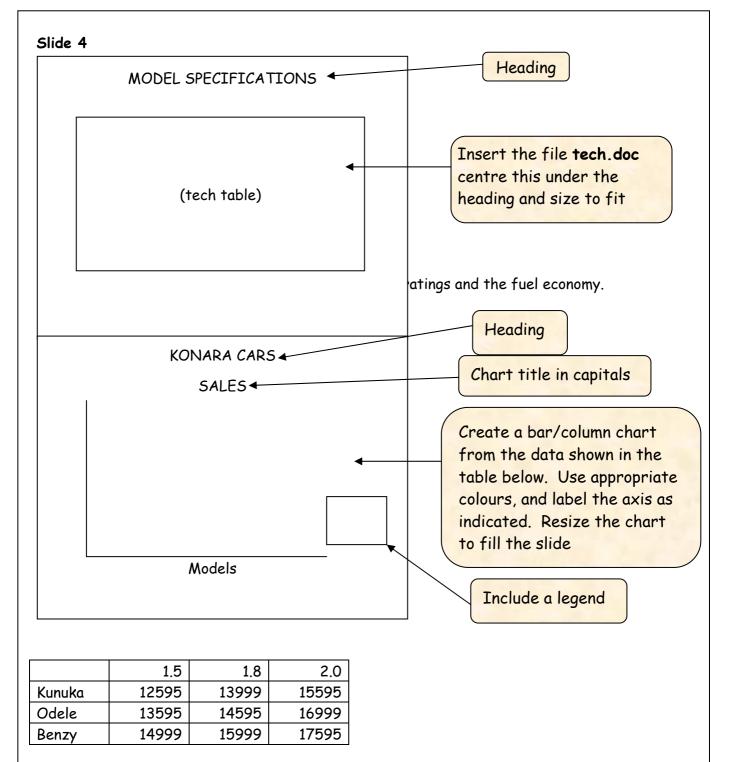


(continued)

TASK 1 (continued)



TASK 1 (continued)

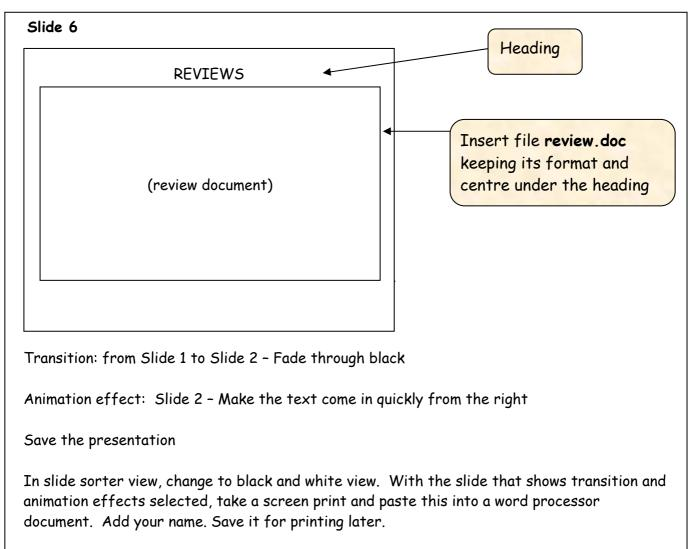


Presenter's notes text:

Price includes full range of safety features and is on-road price – fleet purchasers are offered substantial discounts on vehicles.

(continued)

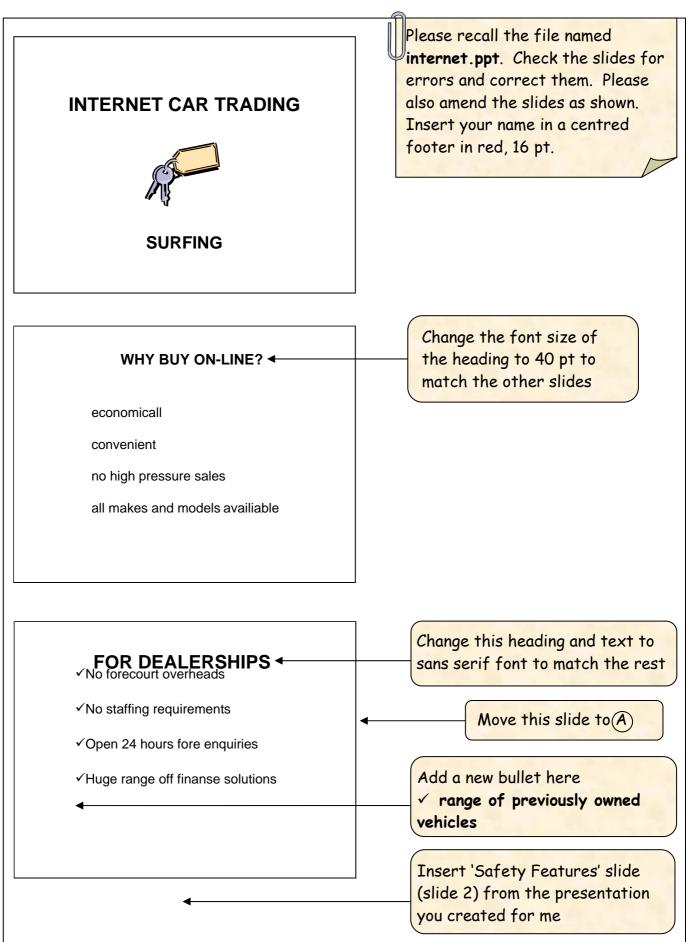
TASK 1 (continued)

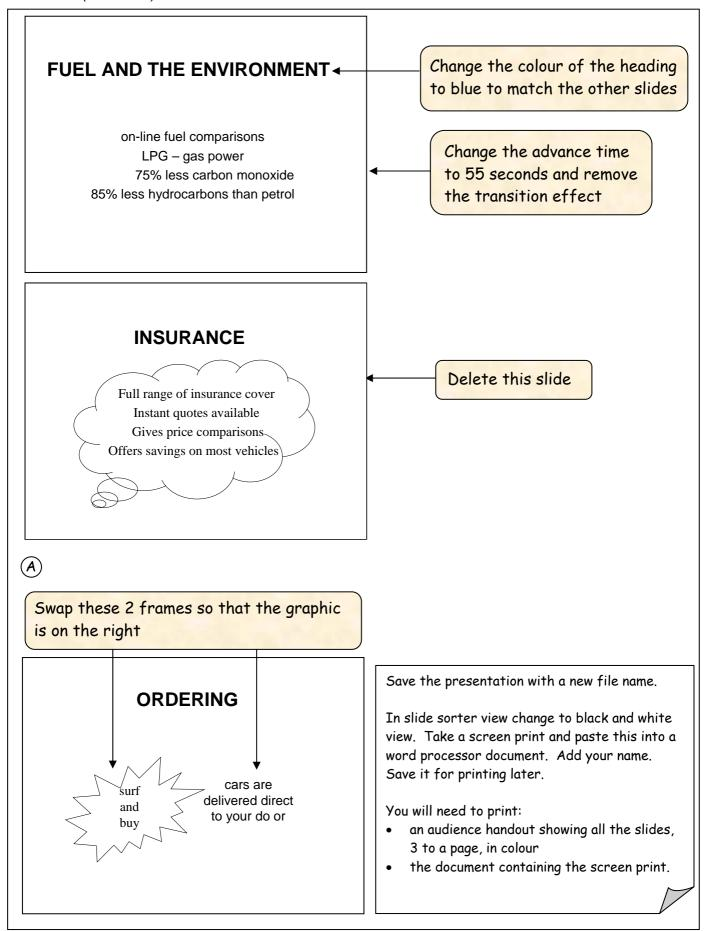


You will need to print:

- an audience handout showing all the slides on one page in colour
- a full page copy of Slide 5 only in black and white
- my presenter's notes in black and white
- the document containing the screen print.

TASK 2





END OF EXAMINATION